SMD Ceramic Resonator

(Built-in Capacitors)

Features:

- Low profile
- Industry standard dimensions.
- Built-in capacitance load.
- Wide frequency range.
- High reliability.
- Tape & Reel
- RoHs Compliant (Pb Free)


Electrical Specifications:

ZTTC Series

Dimensiosn:

(3 Pads SMD)

- ZTTCC: 7.4 x 3.4 x 1.8mm - ZTTCS: 4.7 x 4.1 x 1.6mm
- ZTTCV: 3.7 x 3.1 x 1.2mm

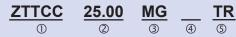


6 ± 0.2

MEC Crystals

Electrical Specificatio			Dimensions (mm):	←────7.4 ± 0.3 ────>
Part Number *	Frequency Range (MHz)		ZTTCC	
ZTTCCMG	1.80 - 10.00MHz			
ZTTCSMT	7.00 - 1	3.00MHz		- + + - + + - + - + + - + + - + - + - + - + - + -
ZTTCVMT	7.00 - 1	3.00MHz		↓ ↓
ZTTCSMX	13.01 -	50.00MHz	Connection:	
ZTTCVMX	13.01 - 50.00MHz		#1: IN / OUT	
	1.80 - 1.99MHz	≤100Ω	#2: GROUND #3: OUT / IN	
	2.00 - 2.99MHz	≤80Ω	#3. 001 / IN	
Resonant Resistance	3.00 - 3.49MHz	≤50Ω	ZTTCS	ZTTCV
(ESR) by Frequency Range	3.50 - 6.99MHz	≤30Ω	$\begin{array}{c c} 211C3 \\ \hline 0.8 \\ \hline \end{array}$	3.7 ± 0.2
. , ,	7.00 - 12.99MHz	≤25Ω		
	13.00 - 50.00MHz	≤40Ω	± 0.2	3.1±0.2
C1 = C2 Capacitance Values (±20%)	5, 10, 15, 20, 22, 30, 33, 39, 47 pF			
Operating Temperature	- 40°C to 85°C		1.0 ± 0.2	0.9 ± 0.2
Storage Temperature	- 55°C	to 85°C		
Frequency Tolerance (at 25°C)	± 0.5% max.		Test Circuit:	
Frequency Stability (over temp. range)	± 0.3% max.		Vdd 5.0v	
Aging for 10 years	± 0.3% max.			
Rating Voltage	DC Voltage 6VDC AC Voltage 15Vpp			IC(MG, MT) : 1/6TC4069UBPx2 (MX) : 1/6TC74HCU04x2
Withstanding Voltage	100VDC, 5 sec max.		#1 #3	X : Ceramic Resonator
	500MΩ min. at 10VDC		┫╶╴┊┝┿╋╋┷┯┿╋╋┷╵┊┊	

Part Numbering System:





(1) Series ZTTCC ZTTCS

ZTTCV

② Frequency

Frequency

1.80 ~ 50.00

(3)	Туре
	Туре
	MG
	MT

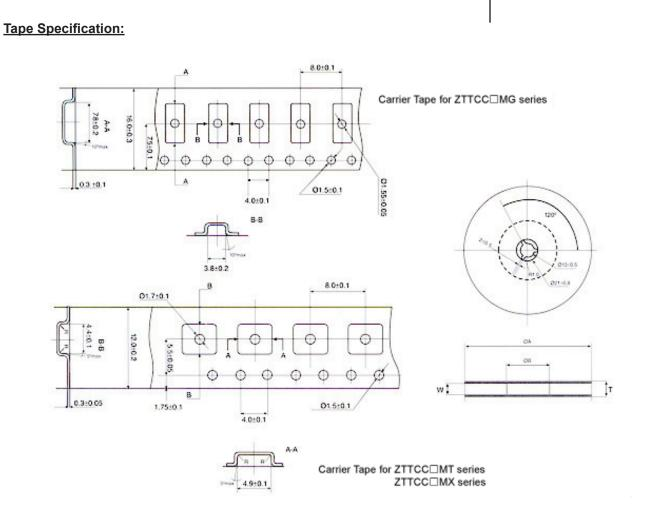
Code	Capacitance
47	47pF
\checkmark	\checkmark
5	5pF

④ C1 = C2 Capacitance

(5) Packing

Code	Packing	
TR	Tape & Reel	

MX



ZTTC Series

(3 Pads SMD)

MEC Crystals

Recommended Reflow Soldering:

SMD Ceramic Resonator

(Built-in Capacitors)

